KNIGHTS MEADOW

TEMPLECOMBE

A STUNNING COLLECTION OF 3, 4 & 5 BEDROOM HOMES

TILIA HOMES

Welcome to Knights Meadow

This charming collection of 3, 4 & 5 bedroom homes has been designed to offer versatility, comfort and efficiency. Built using high-quality materials and modern techniques, Knights Meadow makes for the ideal family home now and for generations to come.



Education

Every great family home has access to education and Knights Meadow is no exception.

Sticky Fingers Pre-School

Located a two-minute drive away, this local pre-school has been operating in Templecombe for over 30 years. It prides itself on creating a home-from-home environment where children can safely play2learn.

Abbas and Templecombe CE VC Primary School

This small primary school is located one minute away by road and provides education for children aged 4 to 11, with the vision of a place of safety and care where everyone is known and loved for who they are.

Sturminster Newton High School

A small secondary school in Dorset, a 21 minute drive away. Accepting pupils from the age of 11-16, Sturminster Newton High School promotes a happy and purposeful teaching environment.

Our contribution

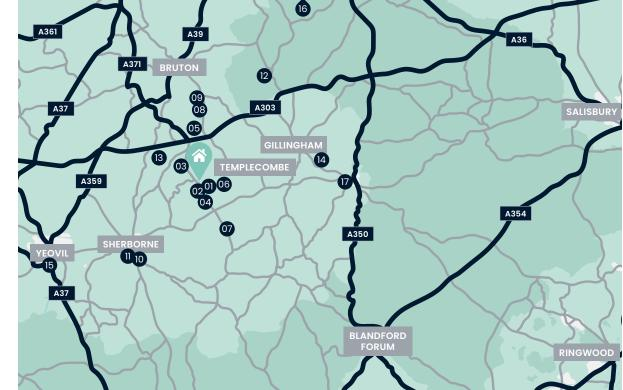
Tilia Homes is proud to be contributing over half a million pounds towards local education, sports and travel within the local area to show their commitment to working with the local community.



Connections

Good transport links to nearby towns, cities and further afield.





Your nearest transport links





The benefits of buying new

All our homes also come with a '2-year Tilia Homes Customer Care Warranty' and a further '8-year NHBC Warranty' for added peace of mind.



new homes are built to the latest specifications and standards meaning a more energy-efficient home.

Great Schemes

benefit from schemes only available when buying a new build, such as our Part Exchange and Smooth Move schemes.



Low Maintenance

with the latest regulations and specifications it's unlikely you'll need to worry about repairs for a while. New homes also include a 10-year NHBC warranty to cover structural defects.



you are not buying into a chain. This means a faster, easier buying process without the hassle.



Personalise your home

you can make changes to your home by choosing from our extensive list of finishing touches subject to build stage.



be the first to live in the property. It's brand new – and all yours!

Moving **Schemes**


Tilia Homes likes to make sure that you can move into your new dream home, whatever your situation. We can help you overcome almost any obstacle that you face as a new homebuyer.



If you want to ensure a smooth and easy move to your new home by Tilia Homes, you may wish to consider our Part Exchange scheme.



We'll do all we can to ensure that your existing home is sold quickly, at the best possible price - and we'll pay the estate agent's fees.



Customer Commitment

Our aim is to do our best to take care of everything.

From carefully choosing the ideal location for our new community to designing and building homes that fit perfectly into the natural environment.

We'll make sure you have all the information you need every step of the way, whether that's letting you know what's happening with your sale or introducing you to every detail of your new home – we know homebuilding doesn't stop once you've moved in.

We pride ourselves on being there for our customers throughout the buying and selling process - and beyond.

Helping build homes and communities we can all be proud of, for many years to come.





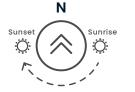
HOMES

CODF

Tilia Homes in their efforts to improve designs reserve the right to alter site plans, floorplans, elevations and specifications without notice. All lifestyle and location imagery used within this brochure is indicative only. Maps shown are not to scale. Times, distances and directions are approximate only and are taken from google.co.uk/maps and nationalrail.co.uk. Information is correct at the time of going to print. Please see the development page on our website for further details. For terms and conditions on our schemes and incentives including Part Exchange or Smooth Move, go to tiliahomes.co.uk. Please speak to your Sales Executive for further details. April 2023.



The development layout does not show details of gradients of land, boundary treatments, local authority street lighting or landscaping. It is our intention to build in accordance with this layout. However, there may be occasions when the house designs, boundaries, landscaping and positions of roads and footpaths change as the development proceeds. The location of affordable homes is indicative and subject to change, properties coloured blue will remain affordable housing tenure and are not available for general sale. The remaining homes on the development are available for open market sale to purchasers, who could be private individuals or another type of purchaser (for example local authorities, housing associations or other commercial landlords), and therefore the mix of tenures on a development may change. Site plan is not to scale. Please speak to our Sales Executives for more details. June 2024.



- Affordable Rental Homes _
- Shared Ownership Homes -
- LEAP -Local Equipped Area for Play
 - _ Visitor Parking

V

The Bembridge

3 Bedroom Home







The Bembridge is a delightful three bedroom home featuring a spacious living room, with double doors leading out to the garden and a large open-plan kitchen/dining area. Upstairs, there is a main bedroom with an en suite, two further good-sized bedrooms and a family bathroom.



Ground Floor

Kitchen/Dining Area Living Room 5.26m x 2.68m | 17'3" x 8'9" 4.83m x 3.43m | 15'10" x 11'3"



First Floor

Main Bedroom	3.54m x 3.29m 11'7" x 10'9"
En Suite	2.68m x 1.20m 8'9" x 3'11"
Bedroom 2	3.57m x 2.61m 11'8" x 8'7"
Bedroom 3	2.78m x 2.13m 9'1" x 7'0"
Bathroom	2.61m x 2.34m 8'7" x 7'8"

WC – Cloakroom



The Coleridge





This computer generated image is for illustrative purposes only. Images may include optional upgrades at additional cost. Its purpose is to give a feel for the development, not an accurate description of each property. External materials, finishes, landscaping and the position of garages (where provided), may vary throughout the development. Properties may also be built handed (mirror image). Please ask for further details.



A spacious three bedroom home featuring a living room and an open-plan kitchen/dining area with double doors leading out to the garden. Upstairs, there is the main bedroom with an en suite, two further bedrooms and a family bathroom.



Ground Floor

Kitchen/Dining Area Living Room 5.51m x 3.10m | 18'1" x 10'2" 4.69m x 3.19m | 15'5" x 10'5"



First Floor

4.14m x 3.22m 13'7" x 10'7"
1.87m x 1.83m 6'1" x 6'0"
3.65m x 3.22m 11'11" x 10'7"
2.63m x 2.19m 8'7" x 7'2"
2.19m x 1.92m 7'2" x 6'3"

WC – Cloakroom



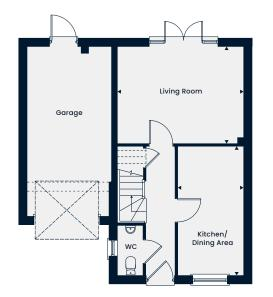
The Kingston

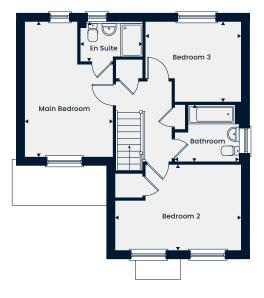
3 Bedroom Home





A modern three bedroom home featuring an integral garage. The ground floor comprises a spacious kitchen/dining area and a separate living room. The first floor offers a family bathroom, two good-sized bedrooms and the main bedroom with an en suite.





Ground Floor

Kitchen/Dining Area Living Room 4.64m x 2.38m | 15'2" x 7'9" 4.48m x 3.48m | 14'8" x 11'5"

First Floor

Main Bedroom	4.85m x 3.17m 15'10" x 10'4"
En Suite	2.26m x 1.42m 7'4" x 4'8"
Bedroom 2	4.51m x 3.08m 14'9" x 10'1"
Bedroom 3	3.44m x 2.88m 11'3" x 9'5"
Bathroom	2.33m x 2.07m 7'7" x 6'9"

WC – Cloakroom

()



The Alfriston

4 Bedroom Home







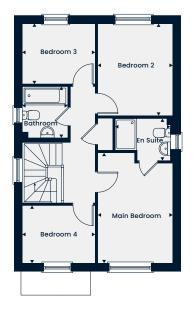
The Alfriston

A lovely four bedroom home featuring a living room and an open-plan kitchen/dining area with double doors leading out to the garden. Upstairs, there is the main bedroom featuring an en suite, three further bedrooms and a family bathroom.



Ground Floor

Kitchen/Dining Area Living Room 5.63m x 3.45m | 18'5" x 11'4" 5.41m x 3.15m | 17'9" x 10'4"



First Floor

Main Bedroom	4.15m x 2.81m 13'7" x 9'2"
En Suite	2.09m x 1.59m 6'10" x 5'2"
Bedroom 2	3.46m x 2.81m 11'4" x 9'2"
Bedroom 3	2.73m x 2.26m 8'11" x 7'5"
Bedroom 4	2.73m x 2.16m 8'11" x 7'1"
Bathroom	1.95m x 1.70m 6'5" x 5'7"

WC – Cloakroom



The Ashleworth

4 Bedroom Home

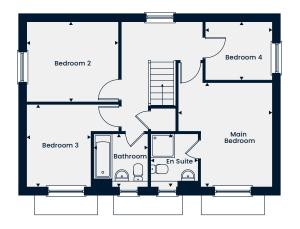






A delightful four bedroom home featuring bay windows allowing for plenty of natural light throughout the ground floor. A spacious kitchen/dining area, a separate living room and a utility room complete downstairs. There is a main bedroom and en suite, three further bedrooms and a family bathroom on the first floor.





Ground Floor

Kitchen/Dining Area	6.76m x 3.47m 22'2" x 11'4"
Living Room	6.76m x 3.37m 22'2" x 11'0"
Utility	2.08m x 1.74m 6'10" x 5'8"

First Floor

Main Bedroom	3.92m x 3.53m 12'10" x 11'7"
En Suite	1.98m x 1.79m 6'6" x 5'10"
Bedroom 2	3.45m x 3.01m 11'4" x 9'10"
Bedroom 3	3.09m x 2.41m 10'1" x 7'11"
Bedroom 4	2.51m x 2.18m 8'3" x 7'1"
Bathroom	2.06m x 1.98m 6'9" x 6'6"

WC – Cloakroom



The Compton

3 Bedroom Home







A spacious three bedroom home featuring a living room and an open-plan kitchen/dining area, complete with two bedrooms and a family bathroom. Upstairs, there is the main bedroom with an en suite, a dressing area and a separate study.



Ground Floor

4.71m x 3.41m 15'5" x 11'2"
4.62m x 4.00m 15'2" x 13'1"
3.44m x 3.13m 11'3" x 10'3"
4.13m x 2.89m 13'6" x 9'6"
2.88m x 1.93m 9'5" x 6'4"



First Floor

Main Bedroom	5.46m x 4.00m 17'11" x 13'1"
Dressing Area	2.90m x 1.74m 9'6" x 5'9"
En Suite	2.50m x 2.22m 8'2" x 7'3"
Study	3.43m x 3.22m 11'3" x 10'7"

--- Reduced Head Height 🛛 – Rooflight



The Selsdon

4 Bedroom Home

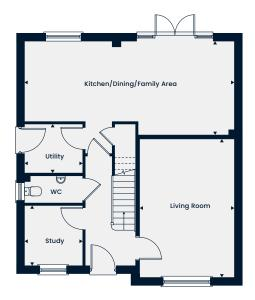






The Selsdon

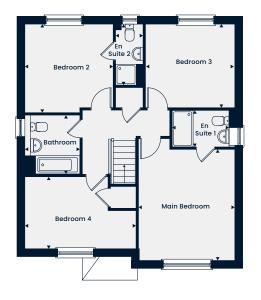
A spacious four bedroom home which benefits from a study, utility, living room and a separate open-plan kitchen/dining/family area, with double doors leading out to the garden. Upstairs, there is the main bedroom, three further bedrooms and a family bathroom. Both the main bedroom and bedroom 2 benefit from an en suite.



Ground Floor

Kitchen/Dining/Family Area Living Room Study Utility

7.99m x 3.57m | 26'2" x 11'8" 5.28m x 3.61m | 17'3" x 11'10" 2.28m x 2.21m | 7'5" x 7'3" 2.21m x 1.88m | 7'3" x 6'2"



First Floor

Main Bedroom	4.23m x 3.66m 13'10" x 12'0"
En Suite 1	2.37m x 1.40m 7'9" x 4'7"
Bedroom 2	3.37m x 3.36m 11'0" x 11'0"
En Suite 2	2.31m x 1.05m 7'7" x 3'5"
Bedroom 3	3.40m x 3.17m 11'1" x 10'4"
Bedroom 4	4.23m x 2.73m 13'10" x 8'11"
Bathroom	2.25m x 2.08m 7'4" x 6'9"

WC – Cloakroom



The Brockhampton

5 Bedroom Home

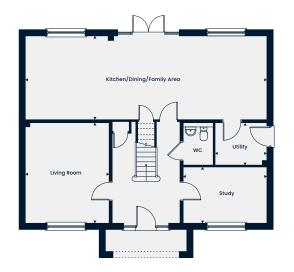




5 Bedroom Home

Total Area 2,256 sq. ft.

A stunning five bedroom family home offering a large kitchen/dining/family area with double doors to the garden. A separate living room, utility room and a study complete the ground floor. Upstairs, the main bedroom and bedroom 2 both benefit from an en suite, while three further bedrooms and a family bathroom complete the first floor.



Ground Floor

Kitchen/	Dining/	Family Area
Living Ro	om	
Study		
Utility		

11.48m x 3.97m | 37'8" x 13'0" 4.77m x 3.97m | 15'8" x 13'0" 3.97m x 2.66m | 13'0" x 8'8" 2.44m x 2.02m | 8'0" x 6'7"



First Floor

Main Bedroom	4.54m x 4.01m 14'10" x 13'2"
En Suite 1	3.02m x 2.18m 9'11" x 7'1"
Bedroom 2	4.54m x 4.01m 14'10" x 13'2"
En Suite 2	3.02m x 1.40m 9'11" x 4'7"
Bedroom 3	3.83m x 3.38m 12'6" x 11'1"
Bedroom 4	3.73m x 3.29m 12'3" x 10'9"
Bedroom 5	3.73m x 3.30m 12'3" x 10'10"
Bathroom	2.89m x 2.19m 9'5" x 7'2"

--- Reduced Head Height WC - Cloakroom



Knights Meadow Slades Hill Templecombe BA8 0HE

Find us using what3words ///aged.wiring.redeemed

01963 650089 knightsmeadow.sales@tiliahomes.co.uk tiliahomes.co.uk









www.carbonbalancedpaper.com Healeys Print Group Reg. 2108