## TAYLOR'S GREEN

DARWEN

AN EXQUISITE COLLECTION OF 3 & 4 BEDROOM HOMES

# TILIA HOMES

## Welcome to Taylor's Green

Introducing this superb development of three and four bedroom homes located in the delightful market town of Darwen. Darwen features an array of amenities, including the historic and recently refurbished Darwen Town Hall/Market and a great variety of restaurants, cafés and bars in the town centre.



## Education

### Hoddlesden St Paul's Church of England Primary School

One of the top performing nonselective schools in Darwen. Pupils of the school are provided with a broad and balanced curriculum set within a caring and supportive environment. This lovely school promotes cultural development through a range of experiences which guide children toward a better future.

### Darwen St Peter's Church of England Primary School

Parents agree that their children are happy at this local primary school. A welcoming, caring school proud of its academic success. The school is set in extensive grounds, providing the children with rich outdoor learning opportunities and fantastic views of the town and neighbouring countryside.

### Darwen Aldridge Community Academy


A well-established successful academy where all students are nurtured to reach their full academic potential and develop a lifelong passion for learning. Set in a modern learning environment, the DACA encourages students to be self-confident, have respect for themselves and others, and be proud of their community.

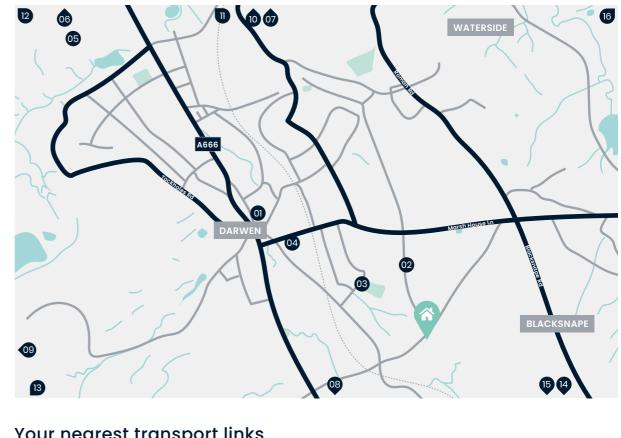




Connections

Good transport links to nearby towns, cities and further afield.





### Your nearest transport links





## The benefits of buying new

All our homes also come with a '2-year Tilia Homes Customer Care Warranty' and a further '8-year NHBC Warranty' for added peace of mind.

## Energy-Efficient

new homes are built to the latest specifications and standards meaning a more energy-efficient home.

### Great Schemes

benefit from schemes only available when buying a new build, such as our Part Exchange and Smooth Move schemes.

### Low Maintenance

with the latest regulations and specifications it's unlikely you'll need to worry about repairs for a while. New homes also include a 10-year NHBC warranty to cover structural defects.



you are not buying into a chain. This means a faster, easier buying process without the hassle.



## Personalise your home

you can make changes to your home by choosing from our extensive list of finishing touches subject to build stage.



be the first to live in the property. It's brand new – and all yours!

## Moving **Schemes**

Tilia Homes likes to make sure that you can move into your new dream home, whatever your situation. We can help you overcome almost any obstacle that you face as a new homebuyer.



If you want to ensure a smooth and easy move to your new home by Tilia Homes, you may wish to consider our Part Exchange scheme.



We'll do all we can to ensure that your existing home is sold quickly, at the best possible price - and we'll pay the estate agent's fees.



## **Customer Commitment**

Our aim is to do our best to take care of everything.

From carefully choosing the ideal location for our new community to designing and building homes that fit perfectly into the natural environment.

We'll make sure you have all the information you need every step of the way, whether that's letting you know what's happening with your sale or introducing you to every detail of your new home - we know homebuilding doesn't stop once you've moved in.

We pride ourselves on being there for our customers throughout the buying and selling process - and beyond.

Helping build homes and communities we can all be proud of, for many years to come.





CODF

Tilia Homes in their efforts to improve designs reserve the right to alter site plans, floorplans, elevations and specifications without notice. All lifestyle and location imagery used within this brochure is indicative only. Maps shown are not to scale. Times, distances and directions are approximate only and are taken from google.co.uk/maps and nationalrail.co.uk. Information is correct at the time of going to print. Please see the development page on our website for further details. For terms and conditions on our schemes and incentives including Part Exchange or Smooth Move, go to tiliahomes.co.uk. Please speak to your Sales Executive for further details. April 2023.

## TAYLOR'S GREEN

DARWEN

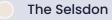


3 Bedroom Homes

The Alderley
The Kingston
The Pinewood
The Rosewood
The Orford

### 4 Bedroom Homes

- The Buckland
  The Ashleworth
  The Langford
  The Oxford
- 😑 The Portland





The development layout does not show details of gradients of land, boundary treatments, local authority street lighting or landscaping. It is our intention to build in accordance with this layout. However, there may be occasions when the house designs, boundaries, landscaping and positions of roads and footpaths change as the development proceeds. The location of affordable homes is indicative and subject to change, properties coloured blue will remain affordable housing tenure and are not available for general sale. The remaining homes on the development are available for open market sale to purchaser, who could be private individuals or another type of purchaser (for example local authorities, housing associations or other commercial landlords), and therefore the mix of tenures on a development may change. Site plan is not to scale. Please speak to our Sales Executives for more details. June 2024.



## The Alderley

### 3 Bedroom Home







The Alderley

A delightful three bedroom home featuring a spacious living room with double doors leading out to the garden and a separate kitchen/dining area. Upstairs there is a main bedroom with an en suite, two further bedrooms and a family bathroom.



#### **Ground Floor**

Kitchen/Dining Area Living Room WC 4.09m x 3.17m | 13'5" x 10'5" 4.84m x 3.43m | 15'11" x 11'3" 1.83m x 1.03m | 6'0" x 3'5"



#### **First Floor**

Main Bedroom	3.54m x 3.12m   11'8" x 10'3"
En Suite	1.70m x 1.63m   5'7" x 5'4"
Bedroom 2	3.28m x 2.21m   10'9" x 7'3"
Bedroom 3	2.54m x 2.23m   8'4" x 7'4"
Bathroom	2.07m x 1.70m   6'9" x 5'7"

#### WC – Cloakroom

The floorplans depict a typical layout of this housetype. All dimensions are + or – 50mm and are not shown to scale. They are not intended to be used for carpet sizes, appliance sizes or items of furniture. These floorplans are a guide only and may be subject to change. Total area is approximate. For exact plot specification, details of external and internal finishes, dimensions and floorplan differences consult our Sales Executive. \*Plot specific windows to end terrace only. May 2024.



## The Kingston3 Bedroom Home





This computer generated image is for illustrative purposes only. Images may include optional upgrades at additional cost. Its purpose is to give a feel for the development, not an accurate description of each property. External materials, finishes, landscaping and the position of garages (where provided), may vary throughout the development. Properties may also be built handed (mirror image). Please ask for further details.



The Kingston

This three bedroom home has a spacious living/dining area, with double doors leading out to the garden and a separate kitchen. Upstairs there is a main bedroom with an en suite, two further bedrooms and a family bathroom.





#### **Ground Floor**

Living/Dining Area Kitchen WC 4.74m x 4.51m | 15'7" x 14'10" 3.38m x 2.28m | 11'1" x 7'6" 1.78m x 0.91m | 5'10" x 3'0"

#### First Floor

Main Bedroom	4.62m x 3.19m   15'2" x 10'6"
En Suite	2.28m x 1.42m   7'6" x 4'8"
Bedroom 2	4.51m x 3.08m   14'10" x 10'1"
Bedroom 3	3.41m x 2.78m   11'3" x 9'2"
Bathroom	2.31m x 2.16m   7'7" x 7'1"

#### WC – Cloakroom

The floorplans depict a typical layout of this housetype. All dimensions are + or – 50mm and are not shown to scale. They are not intended to be used for carpet sizes, appliance sizes or items of furniture. These floorplans are a guide only and may be subject to change. Total area is approximate. For exact plot specification, details of external and internal finishes, dimensions and floorplan differences consult our Sales Executive. May 2024.

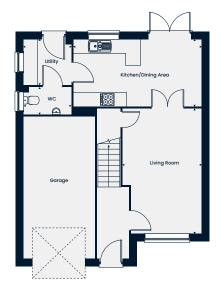


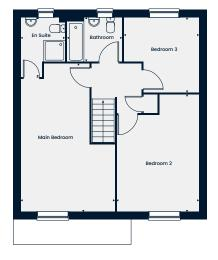
## The Orford3 Bedroom Home





A spacious three bedroom home with a living room leading through to an open-plan kitchen/dining area with double doors leading out to the garden and a separate utility. Upstairs there is a main bedroom with an en suite, two further bedrooms and a family bathroom.





### **Ground Floor**

Kitchen/Dining Area	5.42m x 2.95m   17'9" x 9'5"
Living Room	5.01m x 3.29m   17'3" x 9'5"
Utility	2.03m x 1.94m   6'8" x 6'5"
WC	2.03m x 0.91m   6'8" x 3'8"

#### First Floor

Main Bedroom	6.00m x 4.16m   18'4" x 9'6"
En Suite	2.70m x 1.81m   8'4" x 6'2"
Bedroom 2	4.55m x 3.29m   13'4" x 11'0"
Bedroom 3	3.46m x 3.16m   10'5" x 10'0"
Bathroom	2.39m x 2.01m   7'7" x 6'2"

#### WC – Cloakroom

The floorplans depict a typical layout of this housetype. All dimensions are + or – 50mm and are not shown to scale. They are not intended to be used for carpet sizes, appliance sizes or items of furniture. These floorplans are a guide only and may be subject to change. Total area is approximate. For exact plot specification, details of external and internal finishes, dimensions and floorplan differences consult our Sales Executive. February 2025.



## 4 Bedroom Home

The Oxford





External materials, finishes, landscaping and the position of garages (where provided), may vary throughout the development. Properties may also be built handed (mirror image). Please ask for further details.



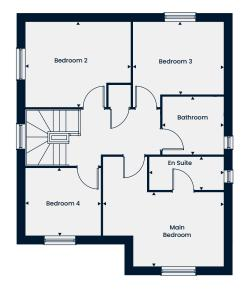
The Oxford

A lovely four bedroom home featuring a living/dining area with a bay window and double doors to the garden. A separate kitchen, also with a bay window, and a utility area leading to the garden complete the ground floor. Upstairs, there is a main bedroom featuring an en suite, three further bedrooms and a family bathroom.



#### **Ground Floor**

Kitchen	3.87m x 3.27m   12'8" x 10'9'
Living/Dining Area	7.21m x 3.04m   23'8" x 10'0'
Study	2.45m x 2.41m   8'0" x 7'11"
Utility	3.27m x 1.75m   10'9" x 5'9"
WC	1.65m x 1.05m   5'5" x 3'5"



### **First Floor**

Main Bedroom	4.30m x 2.69m   14'1" x 8'10"
En Suite	2.70m x 1.20m   8'10" x 3'11"
Bedroom 2	3.82m x 3.09m   12'7" x 10'2"
Bedroom 3	3.30m x 2.63m   10'10" x 8'8"
Bedroom 4	2.77m x 2.48m   9'1" x 8'2"
Bathroom	2.22m x 2.10m   7'3" x 6'11"

#### WC – Cloakroom

The floorplans depict a typical layout of this housetype. All dimensions are + or – 50mm and are not shown to scale. They are not intended to be used for carpet sizes, appliance sizes or items of furniture. These floorplans are a guide only and may be subject to change. Total area is approximate. For exact plot specification, details of external and internal finishes, dimensions and floorplan differences consult our Sales Executive. November 2022.



## The Ashleworth

### 4 Bedroom Home

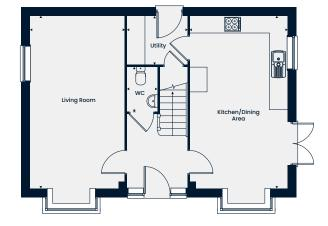


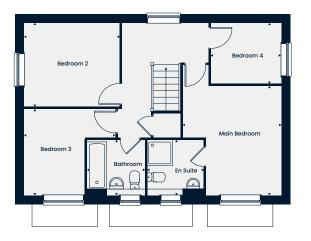


This computer generated image is for illustrative purposes only. Images may include optional upgrades at additional cost. Its purpose is to give a feel for the development, not an accurate description of each property. External materials, finishes, landscaping and the position of garages (where provided), may vary throughout the development. Properties may also be built handed (mirror image). Please ask for further details.



A lovely four bedroom home with a living room and a separate large open-plan kitchen/dining area with double doors leading out to the garden. Upstairs, there is an en suite main bedroom, three further bedrooms and a family bathroom.





#### **Ground Floor**

Kitchen/Dining Area	6.72m x 3.50m   22'1" x 11'6"
Living Room	6.72m x 3.40m   22'1" x 11'2"
Utility	2.13m x 1.74m   7'0" x 5'9"
WC	1.61m x 1.07m   5'4" x 3'6"

### First Floor

Main Bedroom	3.92m x 3.52m   12'10" x 11'7"
En Suite	2.01m x 1.76m   6'7" x 5'9"
Bedroom 2	3.46m x 3.01m   11'4" x 9'11"
Bedroom 3	3.28m x 3.09m   10'9" x 10'2"
Bedroom 4	2.51m x 2.18m   8'3" x 7'2"
Bathroom	2.07m x 1.76m   6'9" x 5'9"

#### WC – Cloakroom

The floorplans depict a typical layout of this housetype. All dimensions are + or – 50mm and are not shown to scale. They are not intended to be used for carpet sizes, appliance sizes or items of furniture. These floorplans are a guide only and may be subject to change. Total area is approximate. For exact plot specification, details of external and internal finishes, dimensions and floorplan differences consult our Sales Executive. June 2024.



## The Langford





This computer generated image is for illustrative purposes only. Images may include optional upgrades at additional cost. Its purpose is to give a feel for the development, not an accurate description of each property. External materials, finishes, landscaping and the position of garages (where provided), may vary throughout the development. Properties may also be built handed (mirror image). Please ask for further details.



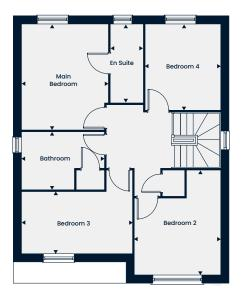
A spacious four bedroom home with a living room and a separate open-plan kitchen/dining area with double doors leading out to the garden. Upstairs there is a main bedroom featuring an en suite, three further bedrooms and a family bathroom.



#### **Ground Floor**

Kitchen/Dining Area
Living Room
WC

7.32m x 3.55m | 24'0" x 11'8" 3.84m x 3.16m | 12'7" x 10'4" 2.16m x 1.05m | 7'1" x 3'5"



### **First Floor**

Main Bedroom	3.88m x 3.18m   12'9" x 10'5"
En Suite	2.88m x 1.20m   9'6" x 3'11"
Bedroom 2	3.16m x 2.81m   10'4" x 9'2"
Bedroom 3	4.07m x 2.26m   13'4" x 7'5"
Bedroom 4	3.16m x 2.76m   10'4" x 9'1"
Bathroom	3.03m x 2.12m   9'11" x 6'11"

#### WC – Cloakroom

The floorplans depict a typical layout of this housetype. All dimensions are + or – 50mm and are not shown to scale. They are not intended to be used for carpet sizes, appliance sizes or items of furniture. These floorplans are a guide only and may be subject to change. Total area is approximate. For exact plot specification, details of external and internal finishes, dimensions and floorplan differences consult our Sales Executive. November 2022.



## The Buckland



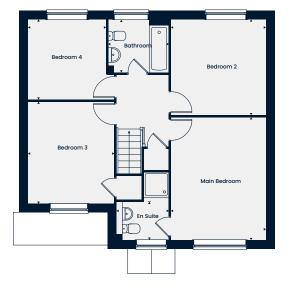


This computer generated image is for illustrative purposes only. Images may include optional upgrades at additional cost. Its purpose is to give a feel for the development, not an accurate description of each property. External materials, finishes, landscaping and the position of garages (where provided), may vary throughout the development. Properties may also be built handed (mirror image). Please ask for further details.



A spacious four bedroom home which benefits from a living room and a separate open-plan kitchen/dining area with double doors leading out to the garden, a utility room and integrated access to the garage. Upstairs there is a main bedroom featuring an en suite, three further bedrooms and a family bathroom.





#### **First Floor**

Main Bedroom	4.52m x 3.48m   14'10" x 11'5"
En Suite	2.48m x 1.72m   8'2" x 5'8"
Bedroom 2	3.49m x 3.48m   11'6" x 11'5"
Bedroom 3	3.72m x 3.19m   12'3" x 10'6"
Bedroom 4	2.94m x 2.88m   9'8" x 9'6"
Bathroom	2.22m x 1.92m   7'4" x 6'4"

#### WC – Cloakroom

The floorplans depict a typical layout of this housetype. All dimensions are + or – 50mm and are not shown to scale. They are not intended to be used for carpet sizes, appliance sizes or items of furniture. These floorplans are a guide only and may be subject to change. Total area is approximate. For exact plot specification, details of external and internal finishes, dimensions and floorplan differences consult our Sales Executive. June 2024.

5.52m x 3.38m | 18'1" x 10'1"

4.93m x 3.38m | 16'2" x 11'1"

2.52m x 1.57m | 8'3" x 5'2"

**Ground Floor** 

Living Room

Utility

Kitchen/Dining Area



## The Portland

## 4 Bedroom Home



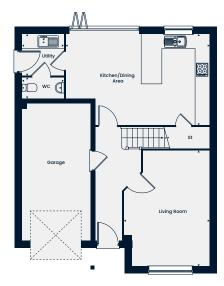


This computer generated image is for illustrative purposes only. Images may include optional upgrades at additional cost. Its purpose is to give a feel for the development, not an accurate description of each property. External materials, finishes, landscaping and the position of garages (where provided), may vary throughout the development. Properties may also be built handed (mirror image). Please ask for further details.



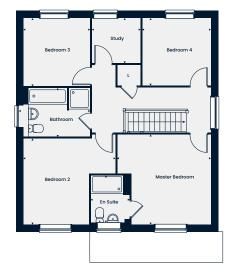
The Portland

A lovely four bedroom home with a living room and separate open-plan kitchen/dining area with double doors leading out to the garden and a utility room. Upstairs there is a main bedroom with an en suite, three further bedrooms, a study and a family bathroom.



#### **Ground Floor**

Kitchen/Dining Area	6.28m x 3.96m   20'7" x 13'0"
Living Room	5.04m x 3.72m   16'6" x 12'2"
Utility	1.84m x 1.78m   6'1" x 5'10"
WC	1.84m x 0.92m   6'1" x 3'0"



### First Floor

Main Bedroom	3.91m x 3.46m   12'9" x 11'4"
En Suite	2.40m x 1.72m   7'8" x 5'6"
Bedroom 2	3.75m x 2.95m   12'3" x 9'6"
Bedroom 3	2.97m x 2.95m   9'7" x 9'6"
Bedroom 4	3.00m x 2.90m   9'8" x 9'5"
Study	2.19m x 1.95m   7'1" x 6'3"
Bathroom	2.95m x 2.19m   9'6" x 7'1"

#### WC – Cloakroom

The floorplans depict a typical layout of this housetype. All dimensions are + or – 50mm and are not shown to scale. They are not intended to be used for carpet sizes, appliance sizes or items of furniture. These floorplans are a guide only and may be subject to change. Total area is approximate. For exact plot specification, details of external and internal finishes, dimensions and floorplan differences consult our Sales Executive. May 2024.



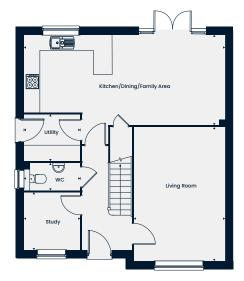
#### The Selsdon 4 Bedroom Home







A spacious four bedroom home with a living room leading through to an open-plan kitchen/dining/family area with double doors leading out to the garden and a separate utility room. Upstairs there is a main bedroom with an en suite, three further bedrooms and a family bathroom.





Kitchen/Dining/Family Area	
Living Room	
Study	
Utility	
WC	

7.99m x 3.60m | 26'3" x 11'10" 5.31m x 3.61m | 17'5" x 11'10" 2.28m x 2.23m | 7'6" x 7'4" 2.23m x 1.83m | 7'4" x 6'0" 2.01m x 1.07m | 6'7" x 3'6"



#### **First Floor**

Main Bedroom	4.35m x 3.64m   14'3" x 11'11"
En Suite	2.33m x 1.40m   7'8" x 4'7"
Bedroom 2	4.26m x 3.37m   14'0" x 11'1"
Bedroom 3	3.64m x 3.06m   11'1" x 10'0"
Bedroom 4	4.26m x 2.73m   14'0" x 9'0"
Bathroom	2.25m x 1.86m   7'5" x 6'1"

#### WC – Cloakroom

The floorplans depict a typical layout of this housetype. All dimensions are + or – 50mm and are not shown to scale. They are not intended to be used for carpet sizes, appliance sizes or items of furniture. These floorplans are a guide only and may be subject to change. Total area is approximate. For exact plot specification, details of external and internal finishes, dimensions and floorplan differences consult our Sales Executive. June 2024.



Taylor's Green Pole Lane Darwen Lancashire BB3 3LD

Find us using what3words sweep.region.expect

01254 865349 taylorsgreensales@tiliahomes.co.uk tiliahomes.co.uk







www.carbonbalancedpaper.com Healeys Print Group Reg. 2108