FURLONG HEATH

SPROWSTON

A STUNNING COLLECTION OF 2, 3 & 4 BEDROOM HOMES



Welcome to Furlong Heath

A stunning development of two, three and four bedroom homes that finds the perfect balance between village charm and city chic. Each home has been designed to provide you with the utmost in comfort, style and connectivity. Perfect for today's modern lifestyle.



Education

At Furlong Heath you are within easy reach of a great selection of schools that will ensure your children get the very best start in life.

Falcon Junior School

A junior school that caters for children aged 7–11 and is driven by a desire for academic achievement combined with a nurturing community.

Sprowston Academy

This secondary school aims to promote learning in a structured and caring way and students leave as happy and well-rounded young people with clear plans for their future.

City College Norwich

Located in the city centre, City College Norwich offers a huge range of courses, including A-Levels, apprenticeships, degrees and higher education in a wide variety of subjects.





Connections

Good transport links to nearby towns, cities and further afield.



min

Norwich

2.4 miles

Destinations by car

Great Yarmouth

20.4 miles

Cromer

24.9 miles



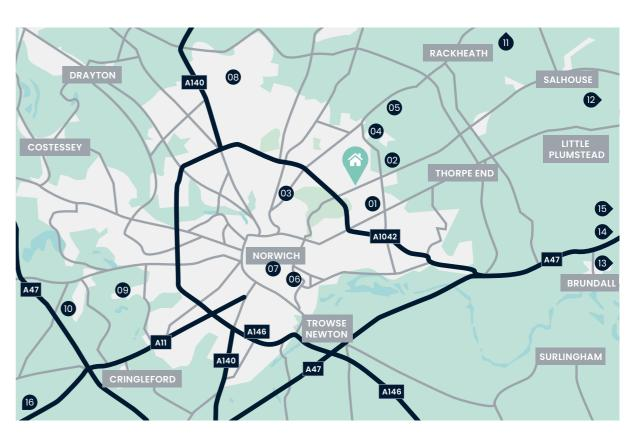
Destinations by train

Norwich Station

Cromer

London Liverpool Street

Peterborough



Your nearest transport links



Norwich Station





Norwich International Airport

Up to 2 Miles

- 01. Co-op Daily
- 02. Harrison's Wood
- 03. The Fat Cat **Brewery Tap**
- 04. Costa

Up to 5 Miles

- 05. Sprowston Manor Golf Club
- 06. Riverside **Entertainment Centre**
- 07. Norwich Castle Museum & Art Gallery
- 08. Norwich International Airport

Up to 10 Miles

- 09. University of East Anglia
- 10. Norfolk & Norwich University Hospital
- 11. Wroxham Barns
- 12. Fairhaven Woodland and Water Garden

Up to 25 Miles

- 13. The Norfolk Broads
- 14. Caister Roman Fort
- 15. Great Yarmouth
- 16. Banham 700



The benefits of buying new

All our homes also come with a '2-year Tilia Homes Customer Care Warranty' and a further '8-year NHBC Warranty' for added peace of mind.



Energy-Efficient

new homes are built to the latest specifications and standards meaning a more energy-efficient home.



No Chain

you are not buying into a chain. This means a faster, easier buying process without the hassle.



Great Schemes

benefit from schemes only available when buying a new build, such as our Part Exchange and Smooth Move schemes.



Personalise your home

you can make changes to your home by choosing from our extensive list of finishing touches subject to build stage.



Low Maintenance

with the latest regulations and specifications it's unlikely you'll need to worry about repairs for a while. New homes also include a 10-year NHBC warranty to cover structural defects.



It's Brand New

be the first to live in the property. It's brand new – and all yours!

Moving Schemes

Tilia Homes likes to make sure that you can move into your new dream home, whatever your situation. We can help you overcome almost any obstacle that you face as a new homebuyer.




If you want to ensure a smooth and easy move to your new home by Tilia Homes, you may wish to consider our Part Exchange scheme.



Smooth Move

We'll do all we can to ensure that your existing home is sold quickly, at the best possible price – and we'll pay the estate agent's fees.



Customer Commitment

Our aim is to do our best to take care of everything.

From carefully choosing the ideal location for our new community to designing and building homes that fit perfectly into the natural environment.

We'll make sure you have all the information you need every step of the way, whether that's letting you know what's happening with your sale or introducing you to every detail of your new home – we know homebuilding doesn't stop once you've moved in.

We pride ourselves on being there for our customers throughout the buying and selling process – and beyond.

Helping build homes and communities we can all be proud of, for many years to come.







Tilia Homes in their efforts to improve designs reserve the right to alter site plans, floorplans, elevations and specifications without notice. All lifestyle and location imagery used within this brochure is indicative only. Maps shown are not to scale. Times, distances and directions are approximate only and are taken from google.co.uk/maps and nationalrail.co.uk. Information is correct at the time of going to print. Please see the development page on our website for further details. For terms and conditions on our schemes and incentives including Part Exchange or Smooth Move, go to tiliahomes.co.uk. Please speak to your Sales Executive for further details. April 2023.



3 Bedroom Homes 3 Bedroom Homes 4 Bedroom Homes 2 Bedroom Homes The Oakford The Rosedene The Kingswood The Ashdown The Ambleside The Coleridge The Melford The Ashleworth The Dunstable The Chiddingstone The Morden The Selsdon The Willington







CS

- Cycle Store

BCP - Bin Collection Point

V – Visitor Parking

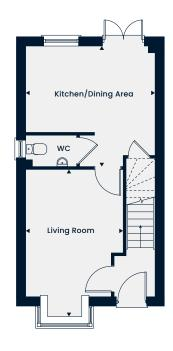
The development layout does not show details of gradients of land, boundary treatments, local authority street lighting or landscaping. It is our intention to build in accordance with this layout. However, there may be occasions when the house designs, boundaries, landscaping and positions of roads and footpaths change as the development proceeds. The location of affordable homes is indicative and subject to change, properties coloured blue will remain affordable housing tenure and are not available for general sale. The remaining homes on the development are available for open market sale to purchasers, who could be private individuals or another type of purchaser (for example local authorities, housing associations or other commercial landlords), and therefore the mix of tenures on a development may change. Site plan is not to scale. Please speak to our Sales Executives for more details. June 2024.







A delightful two bedroom home with an open-plan kitchen/dining area with double doors leading out to the garden and a separate living room. Upstairs features the main bedroom with an en suite, a further bedroom and a family bathroom.



The Rosedene

Ground Floor

Kitchen/Dining Area Living Room

4.16m x 3.89m | 13'7" x 12'9" 4.79m x 3.13m | 15'8" x 10'3"



First Floor

4.16m x 3.53m | 13'7" x 11'7" Main Bedroom En Suite 2.21m x 1.20m | 7'3" x 3'11" Bedroom 2 4.16m x 2.71m | 13'7" x 8'10" Bathroom 2.02m x 1.90m | 6'7" x 6'2"

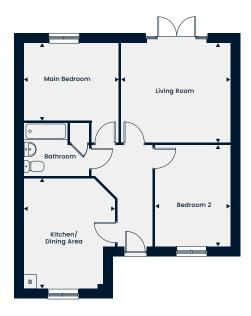






The Horsham

The Horsham is a cosy two bedroom bungalow featuring a spacious kitchen/dining area and a living room with double doors leading out to the rear garden. The generous main bedroom and bedroom two both have easy access to the bathroom.



Ground Floor

 Kitchen/Dining Area
 4.33m x 3.60m | 14'3" x 11'10"

 Living Room
 4.32m x 3.93m | 14'2" x 12'11"

 Main Bedroom
 3.77m x 3.07m | 12'4" x 10'1"

 Bedroom 2
 3.98m x 3.00m | 13'1" x 9'10"









The Thornton

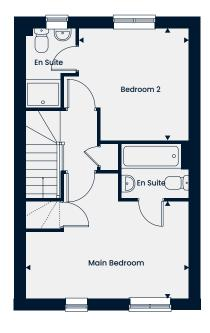
A delightful two bedroom home with an open-plan kitchen/dining area, a living room with a storage cupboard and double doors leading out to the garden. Upstairs features the main bedroom boasting a storage cupboard and an en suite as well as a further bedroom which also includes an en suite.



Ground Floor

Kitchen/Dining Area Living Room

4.42m x 2.42m | 14'6" x 7'11" 4.61m x 3.15m | 15'2" x 10'4"



First Floor

4.61m x 2.76m | 15'2" x 9'1" Main Bedroom Bedroom 2 3.19m x 3.12m | 10'6" x 10'3"



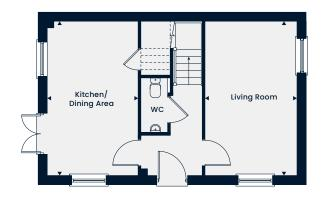






A modern three bedroom home with a spacious living room and a large open-plan kitchen/dining area which includes double doors leading out to the garden. Upstairs, there is the main bedroom which benefits from an en suite, two further bedrooms and a family bathroom.

3 Bedroom Home





Ground Floor

Kitchen/Dining Area 5.06m x 2.98m | 16'7" x 9'9" Living Room 5.06m x 3.02m | 16'7" x 9'11"

First Floor

 Main Bedroom
 3.76m x 2.98m | 12'4" x 9'9"

 En Suite
 2.98m x 1.40m | 9'9" x 4'7"

 Bedroom 2
 3.02m x 2.98m | 9'11" x 9'9"

 Bedroom 3
 3.18m x 1.98m | 10'5" x 6'6"

 Bathroom
 2.07m x 1.98m | 6'9" x 6'6"









The Coleridge

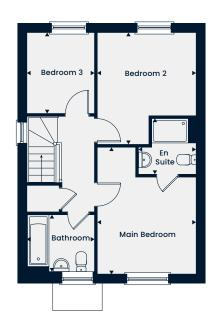
A spacious three bedroom home with a living room and an open-plan kitchen/dining area with double doors leading out to the garden.

Upstairs, there is the main bedroom with an en suite, two further bedrooms and a family bathroom.



Ground Floor

Kitchen/Dining Area Living Room 5.51m x 3.10m | 18'1" x 10'2" 4.69m x 3.19m | 15'5" x 10'5"



First Floor

 Main Bedroom
 4.14m x 3.22m | 13'7" x 10'7"

 En Suite
 1.87m x 1.83m | 6'1" x 6'0"

 Bedroom 2
 3.65m x 3.22m | 11'11" x 10'7"

 Bedroom 3
 2.63m x 2.19m | 8'7" x 7'2"

 Bathroom
 2.19m x 1.92m | 7'2" x 6'3"









This computer generated image is for illustrative purposes only. Images may include optional upgrades at additional cost. Its purpose is to give a feel for the development, not an accurate description of each property. External materials, finishes, landscaping and the position of garages (where provided), may vary throughout the development. Properties may also be built handed (mirror image). Please ask for further details.



The Maywood

A delightful three bedroom home featuring a living area easily accessible to the kitchen/dining area. Both spaces provide access to the garden with separate double doors. Upstairs there is the main bedroom boasting an en suite, two further bedrooms and a family bathroom.



Ground Floor

Kitchen/Dining Area Living Area 5.14m x 2.66m | 16'11" x 8'9" 5.15m x 2.72m | 16'11" x 8'11"



First Floor

 Main Bedroom
 3.67m x 2.96m | 121" x 9'9"

 Bedroom 2
 2.97m x 2.71m | 9'9" x 8'11"

 Bedroom 3
 3.04m x 2.10m | 10'0" x 6'11"





This computer generated image is for illustrative purposes only. Images may include optional upgrades at additional cost. Its purpose is to give a feel for the development, not an accurate description of each property. External materials, finishes, landscaping and the position of garages (where provided), may vary throughout the development. Properties may also be built handed (mirror image). Please ask for further details.



The Dunstable

A delightful three bedroom home that benefits from a spacious living area and an open-plan kitchen/dining area with double doors leading out to the garden. On the first floor is the main bedroom with an en suite and two further bedrooms with easy access to the family bathroom.



Ground Floor

Kitchen/Dining Area Living Area 5.18m x 2.78m | 17'0" x 9'1" 5.18m x 4.93m | 17'0" x 16'2"



First Floor

 Main Bedroom
 3.89m x 3.22m | 12'9" x 10'6"

 En Suite
 2.41m x 1.46m | 7'10" x 4'9"

 Bedroom 2
 2.98m x 2.90m | 9'9" x 9'6"

 Bedroom 3
 4.17m x 2.11m | 13'8" x 6'11"

 Bathroom
 2.62m x 1.85m | 8'7" x 6'0"





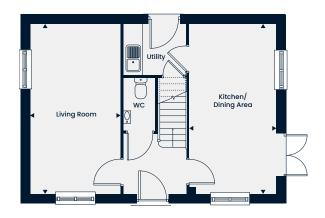


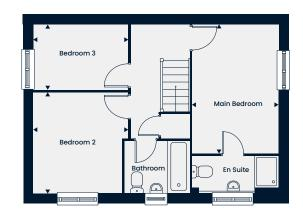




The Oakwood

A delightful three bedroom home featuring a spacious living room, a large open-plan kitchen/dining area and utility. Upstairs there is the main bedroom boasting an en suite, two further bedrooms and a family bathroom.





Ground Floor

Kitchen/Dining Area Living Room

5.47m x 2.81m | 18'0" x 9'3" 5.47m x 2.95m | 18'0" x 9'8"

First Floor

Main Bedroom 4.19m x 2.81m | 13'9" x 9'3" 3.26m x 2.86m | 10'9" x 9'5" Bedroom 2 Bedroom 3 3.07m x 2.12m | 10'1" x 7'0"









A well-proportioned three bedroom home with a spacious kitchen/dining area with double doors leading out to the garden. The ground floor is complete with a generous-sized living room. Upstairs, is the main bedroom featuring an en suite, two further bedrooms and a family bathroom.



Ground Floor

 Kitchen/Dining Area
 5.41m x 3.07m | 17'8" x 10'0"

 Living Room
 5.27m x 3.13m | 17'3" x 10'3"



First Floor

 Main Bedroom
 4.37m x 3.21m | 14'4" x 10'6"

 En Suite
 3.21m x 1.42m | 10'6" x 4'8"

 Bedroom 2
 3.21m x 3.07m | 10'6" x 10'0"

 Bedroom 3
 2.61m x 2.33m | 8'6" x 7'7"

 Bathroom
 2.10m x 1.87m | 6'10" x 6'1"







The Pinewood

A delightful three bedroom home featuring a living room and a separate kitchen/dining area. Upstairs, there is the main bedroom boasting an en suite, two further bedrooms and a family bathroom.



Ground Floor

Kitchen/Dining Area 5.40m x 2.95m | 17'9" x 9'8" Living Room 5.36m x 3.24m | 17'7" x 10'8"



First Floor

 Main Bedroom
 3.75m x 2.98m | 12'4" x 9'9"

 Bedroom 2
 3.04m x 3.03m | 10'0" x 9'11"

 Bedroom 3
 2.57m x 2.31m | 8'5" x 7'7"









This computer generated image is for illustrative purposes only. Images may include optional upgrades at additional cost. Its purpose is to give a feel for the development, not an accurate description of each property. External materials, finishes, landscaping and the position of garages (where provided), may vary throughout the development. Properties may also be built handed (mirror image). Please ask for further details.



A modern three bedroom, three-storey home with a spacious living room leading through to the kitchen/dining area on the ground floor. The first floor offers two good-sized bedrooms and a family bathroom. The top floor boasts an expansive main bedroom with an en suite.



Ground Floor

Kitchen/Dining Area 4.16m x 3.49m | 13'7" x 11'5" Living Room 5.52m x 3.14m | 18'1" x 10'3"



First Floor

Bedroom 2 4.16m x 2.68m | 13'7" x 8'9" Bedroom 3 3.35m x 2.03m | 10'11" x 6'7" Bathroom 2.22m x 1.98m | 7'3" x 6'6"



Second Floor

Main Bedroom 6.80m x 4.16m | 22'3" x 13'7" En Suite 2.17m x 1.54m | 7'1" x 5'0"











A well-proportioned three-storey, three bedroom home featuring a spacious living room and a separate kitchen/dining area leading out to the garden.

The first floor offers a family bathroom and two good-sized bedrooms. The main bedroom is on the top floor and benefits from an en suite and dressing area.



The Redwood

Ground Floor

Kitchen/Dining Area 4.12m x 3.56m | 13'6" x 11'8" Living Room 5.47m x 2.86m | 18'0" x 9'5"



First Floor

Bedroom 2 4.12m x 2.71m | 13'6" x 8'11" Bedroom 3 3.34m x 2.01m | 11'0" x 6'7"



Second Floor

Main Bedroom 4.12m x 4.02m | 13'6" x 13'2" Dressing Area 4.12m x 2.85m | 13'6" x 9'4"







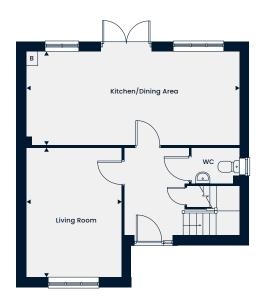




The Silverwood

A modern three bedroom detached home with a living room and spacious kitchen/dining area.

Upstairs is the main bedroom, two further bedrooms and a family bathroom to complete the first floor.



Ground Floor

Kitchen/Dining Area Living Room 7.54m x 3.29m | 24'9" x 10'10" 4.55m x 3.38m | 14'11" x 11'1"



First Floor

 Main Bedroom
 4.56m x 3.23m | 15'0" x 10'7"

 Bedroom 2
 3.38m x 3.12m | 11'1" x 10'3"

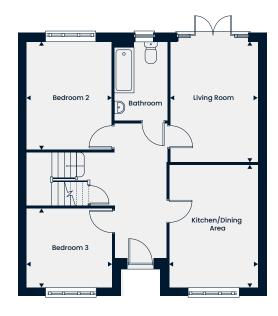
 Bedroom 3
 3.23m x 2.86m | 10'7" x 9'5"







A delightful three bedroom home featuring a living room with double doors leading out to the garden and a separate kitchen/dining area. Two bedrooms with easy access to the family bathroom complete the ground floor. Upstairs, there is a very spacious main bedroom boasting an en suite.



Ground Floor

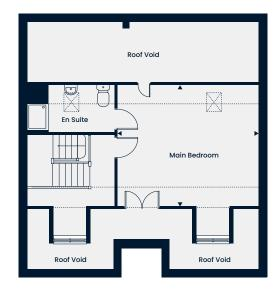
The Kingswood

 Kitchen/Dining Area
 4.61m x 3.35m | 15'2" x 11'0"

 Living Room
 4.55m x 3.28m | 14'11" x 10'9"

 Bedroom 2
 4.08m x 3.25m | 13'5" x 10'8"

 Bedroom 3
 3.23m x 2.99m | 10'7" x 9'10"



First Floor

Main Bedroom 5.33m x 4.58m | 17'6" x 15'0"





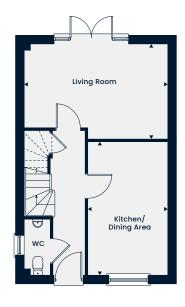


This computer generated image is for illustrative purposes only. Images may include optional upgrades at additional cost. Its purpose is to give a feel for the development, not an accurate description of each property. External materials, finishes, landscaping and the position of garages (where provided), may vary throughout the development. Properties may also be built handed (mirror image). Please ask for further details.

The Ambleside

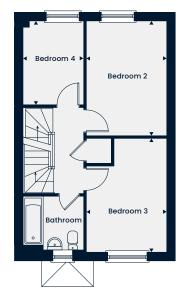
A spacious four bedroom, three-storey home with an open-plan kitchen/dining area and a living room with double doors leading out to the garden. On the first floor, three good-sized bedrooms and a family bathroom can be found. On the top floor, there is a spacious main bedroom which boasts an en suite.

4 Bedroom Home



Ground Floor

Kitchen/Dining Area 4.62m x 2.78m | 15'2" x 9'1" Living Room 4.95m x 3.28m | 16'3" x 10'9"



First Floor

Bedroom 2 3.97m x 2.77m | 13'0" x 9'1" Bedroom 3 3.93m x 2.77m | 12'10" x 9'1" Bedroom 4 2.89m x 2.08m | 9'6" x 6'9" Bathroom 2.08m x 1.87m | 6'9" x 6'1"



Second Floor

Main Bedroom 6.31m x 4.95m | 20'8" x 16'3" En Suite 2.68m x 2.15m | 8'9" x 7'0"



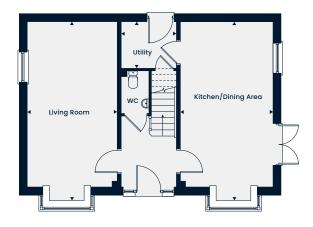


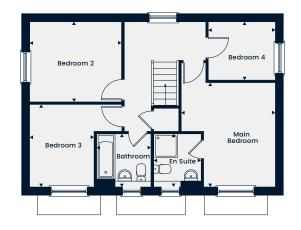






A delightful four bedroom home featuring bay windows allowing for plenty of natural light throughout the ground floor. A spacious kitchen/dining area, a separate living room and a utility room complete downstairs. There is the main bedroom with an en suite, three further bedrooms and a family bathroom on the first floor.





Ground Floor

The Ashleworth

 Kitchen/Dining Area
 6.76m x 3.47m | 22'2" x 11'4"

 Living Room
 6.76m x 3.37m | 22'2" x 11'0"

 Utility
 2.08m x 1.74m | 6'10" x 5'8"

First Floor

 Main Bedroom
 3.92m x 3.53m | 12'10" x 11'7"

 En Suite
 1.98m x 1.79m | 6'6" x 5'10"

 Bedroom 2
 3.45m x 3.01m | 11'4" x 9'10"

 Bedroom 3
 3.09m x 2.41m | 10'1" x 7'11"

 Bedroom 4
 2.51m x 2.18m | 8'3" x 7'1"

 Bathroom
 2.06m x 1.98m | 6'9" x 6'6"

WC – Cloakroom





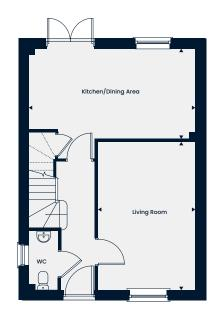


This computer generated image is for illustrative purposes only. Images may include optional upgrades at additional cost. Its purpose is to give a feel for the development, not an accurate description of each property. External materials, finishes, landscaping and the position of garages (where provided), may vary throughout the development. Properties may also be built handed (mirror image). Please ask for further details.



A well-proportioned three-storey, four bedroom home featuring a spacious kitchen/dining area and a separate living room to the ground floor. The first floor offers a family bathroom and three good-sized bedrooms, one of which features an en suite. The main bedroom is on the top floor benefiting from an en suite.

4 Bedroom Home



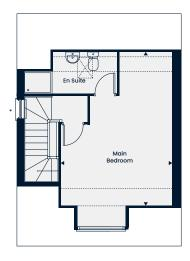
Ground Floor

Kitchen/Dining Area 5.41m x 2.93m | 17'9" x 9'8" Living Room 4.82m x 3.17m | 15'10" x 10'5"



First Floor

Bedroom 2 3.24m x 3.17m | 10'8" x 10'5" Bedroom 3 2.93m x 2.62m | 9'7" x 8'7" Bedroom 4 2.62m x 2.40m | 8'7" x 7'11"



Second Floor

Main Bedroom 5.48m x 4.05m | 17'9" x 13'4"











The Hareford

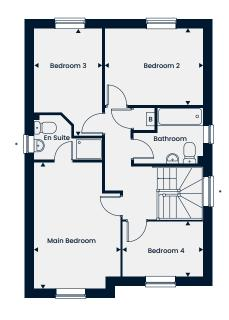
A lovely four bedroom home with a living room and an open-plan kitchen/dining area, with double doors leading out to the garden and a separate utility. Upstairs, there is the main bedroom featuring an en suite, three further bedrooms and a family bathroom.



Ground Floor

Kitchen/Dining Area Living Room

6.26m x 3.07m | 20'6" x 10'1" 6.41m x 3.37m | 21'0" x 11'1"



First Floor

4.69m x 3.20m | 15'5" x 10'6" Main Bedroom 3.65m x 2.84m | 12'0" x 9'4" Bedroom 2 Bedroom 3 3.99m x 2.53m | 13'1" x 8'4" Bedroom 4 2.98m x 2.06m | 9'9" x 6'9"









A well-proportioned four bedroom home featuring a spacious kitchen/dining/family area, with double doors leading into the garden, a separate living room and utility to the ground floor. Upstairs, the main bedroom with an en suite can be found alongside three further bedrooms and a family bathroom.

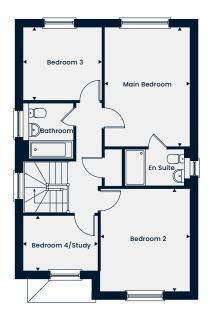


Ground Floor

The Chiddingstone

Kitchen/Dining/Family Area Living Room Utility

6.31m x 4.60m | 20'8" x 15'1" 5.27m x 3.38m | 17'3" x 11'1" 1.93m x 1.61m | 6'4" x 5'3"



First Floor

 Main Bedroom
 4.52m x 3.23m | 14'10" x 10'7"

 En Suite
 2.47m x 1.40m | 8'1" x 4'7"

 Bedroom 2
 3.89m x 3.38m | 12'9" x 11'1"

 Bedroom 3
 2.98m x 2.73m | 9'9" x 8'11"

 Bedroom 4
 2.83m x 2.08m | 9'3" x 6'10"

 Bathroom
 2.12m x 1.90m | 6'11" x 6'3"











The Selsdon

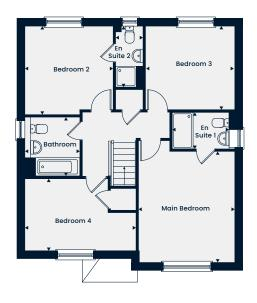
A spacious four bedroom home which benefits from a study, utility, living room and a separate open-plan kitchen/dining/family area, with double doors leading out to the garden. Upstairs, there is the main bedroom, three further bedrooms and a family bathroom. Both the main bedroom and bedroom 2 benefit from an en suite.



Ground Floor

Kitchen/Dining/Family Area Living Room Study Utility

7.99m x 3.57m | 26'2" x 11'8" 5.28m x 3.61m | 17'3" x 11'10" 2.28m x 2.21m | 7'5" x 7'3" 2.21m x 1.88m | 7'3" x 6'2"



First Floor

 Main Bedroom
 4.23m x 3.66m | 13'10" x 12'0"

 En Suite 1
 2.37m x 1.40m | 7'9" x 4'7"

 Bedroom 2
 3.37m x 3.36m | 11'0" x 11'0"

 En Suite 2
 2.31m x 1.05m | 7'7" x 3'5"

 Bedroom 3
 3.40m x 3.17m | 11'1" x 10'4"

 Bedroom 4
 4.23m x 2.73m | 13'10" x 8'11"

 Bathroom
 2.25m x 2.08m | 7'4" x 6'9"





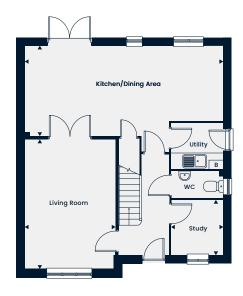




This computer generated image is for illustrative purposes only. Images may include optional upgrades at additional cost. Its purpose is to give a feel for the development, not an accurate description of each property. External materials, finishes, landscaping and the position of garages (where provided), may vary throughout the development. Properties may also be built handed (mirror image). Please ask for further details.



A spacious four bedroom home with a living room opening up into an open-plan kitchen/dining area, with double doors leading out to the garden. A separate utility and study complete the ground floor. Upstairs, there is the main bedroom featuring an en suite, three further bedrooms and a family bathroom.



Ground Floor

Kitchen/Dining Area Living Room Study 7.99m x 3.66m | 26'3" x 12'0" 5.19m x 3.60m | 17'0" x 11'10" 2.20m x 2.12m | 7'3" x 7'0"



First Floor

 Main Bedroom
 4.36m x 3.67m | 14'4" x 12'1"

 Bedroom 2
 4.23m x 3.08m | 13'11" x 10'1"

 Bedroom 3
 3.68m x 3.08m | 12'1" x 10'1"

 Bedroom 4
 4.23m x 2.98m | 13'11" x 9'10"











The Willington

A lovely four bedroom home featuring a living room and an open-plan kitchen/dining/family area with a bi-fold door leading out to the garden. The ground floor is complete with a separate utility room, cloakroom, storage cupboard and spacious study. Upstairs, both the main bedroom and bedroom 2 benefit from an en suite, while two further bedrooms and a family bathroom complete the first floor.



Ground Floor

Kitchen/Dining/Family Area Living Room Study Utility

9.68m x 3.18m | 31'9" x 10'5" 5.45m x 4.28m | 17'10" x 14'0" 3.14m x 2.18m | 10'3" x 7'1" 1.76m x 1.71m | 5'9" x 5'7"



First Floor

Main Bedroom	5.58m x 4.28m 18'3" x 14'0"
En Suite 1	2.43m x 1.93m 7'11" x 6'4"
Bedroom 2	4.12m x 3.16m 13'6" x 10'4"
En Suite 2	2.49m x 1.99m 8'2" x 6'6"
Bedroom 3	3.50m x 3.11m 11'5" x 10'2"
Bedroom 4	3.26m x 3.11m 10'8" x 10'2"
Bathroom	2.73m x 2.01m 8'11" x 6'7"

WC – Cloakroom







Furlong Heath Salhouse Road Sprowston Norfolk NR13 6LA

Find us using what3words ///jump.chart.change

01603 966729 furlongheath.sales@tiliahomes.co.uk tiliahomes.co.uk









